

ART and SCIENCE

Visual representations of plants are shown in different ways, for different purposes. In field guides, botanists tend to prefer line drawings over an actual photo of a plant. The line drawing is preferred because an exemplar can be drawn, with details that might not be visible in a photo. While nothing captures the true dynamics of a plant better than the living plant itself, a photo can capture one moment in the plant's life. Another way of capturing a likeness of a plant is through the use of *nature prints*. In a nature print, a part of the plant, such as the leaf, is actually printed, with the other parts, like the flower, drawn in. Often nature prints are then given color, such as the water colors in the Nourse Sketchbook, a sketchbook done by the Nourse Family between the years of 1841-1846. The sketchbook is housed in the Library of Virginia's Special Collections. Yet another method is a preserved plant specimen in a herbarium. An example of this would be the preserved Virginia plant specimens of John Clayton, which are currently housed in a herbarium of his work in London's Museum of Natural History.

Following are samples of all four methods- line drawings, photographs, nature prints and photos taken of preserved plant specimens. Most of the line drawings come from The English Herbal, a beautifully preserved book published in 1710, and which is housed in the Library of Virginia's Special Collections. Nature prints are taken from the the Nourse Sketchbook, and Clayton's specimens are used as they were available. These can be studied for comparison, and enjoyed for their beauty.

INDEX of PLANT REPRESENTATIONS:

Birdweed (Polygonum aviculare)- John Clayton Specimen #382
Birdweed (Polygonum aviculare)- Nourse Sketchbook Painted Nature print
Birdweed (Polygonum aviculare)- photograph
Birdweed (Polygonum aviculare)- Salmon's Herbal line drawing





Milkweed (Asclepias tuberose)-John Clayton Specimen #83 Milkweed (Asclepias tuberose)- Nourse Sketchbook Painted Nature print Milkweed (Asclepias tuberose)- photograph Milkweed (Asclepias tuberose)- Salmon's Herbal line drawing

Thorn-apple (*Datura stramonium*)- Berlin University Herbarium Specimen Thorn-apple (*Datura stramonium*)-Nourse Sketchbook Painted Nature print Thorn-apple (*Datura stramonium*)-photograph Thorn-apple (*Datura stramonium*)- Salmon's Herbal line drawing

Snapdragon (Antirrhinum majus)-Herbarium specimen Snapdragon (Antirrhinum majus)-Nourse Sketchbook Painted Nature print Snapdragon (Antirrhinum majus)- photograph Snapdragon (Antirrhinum majus)- Salmon's Herbal line drawing

Wild Geranium (Geranium maculatum)-Herbarium Specimen Wild Geranium (Geranium maculatum)-Nourse Sketchbook Painted Nature print Wild Geranium (Geranium maculatum)-photograph Wild Geranium (Geranium maculatum)- line drawing


Thyme (*Thymus vulgaris*)-Herbarium Specimen **Thyme** (*Thymus vulgaris*)- Nourse Sketchbook Painted Nature print **Thyme** (*Thymus vulgaris*)-photograph **Thyme** (*Thymus vulgaris*)- Salmon's Herbal line drawing

Cat Mint (Nepeta cataria)- John Clayton Specimen # 437 Cat Mint (Nepeta cataria)- Nourse Sketchbook Painted Nature print Cat Mint (Nepeta cataria)-photograph Cat Mint (Nepeta cataria)- line drawing

Virginia Thistle (*Cirsium Virginianum*)- John Clayton Specimen # 193 Virginia Thistle (*Cirsium Virginianum*)- Nourse Sketchbook Painted Nature print Virginia Thistle (*Cirsium Virginianum*)- photograph Virginia Thistle (*Cirsium Virginianum*)- Salmon's Herbal line drawing







2012 The Natural History Museum, John Clayton Herbarium, Clayton #382







Nourse Sketchbook from the The Highlands, 1841-1846, Library of Virginia Special Collections







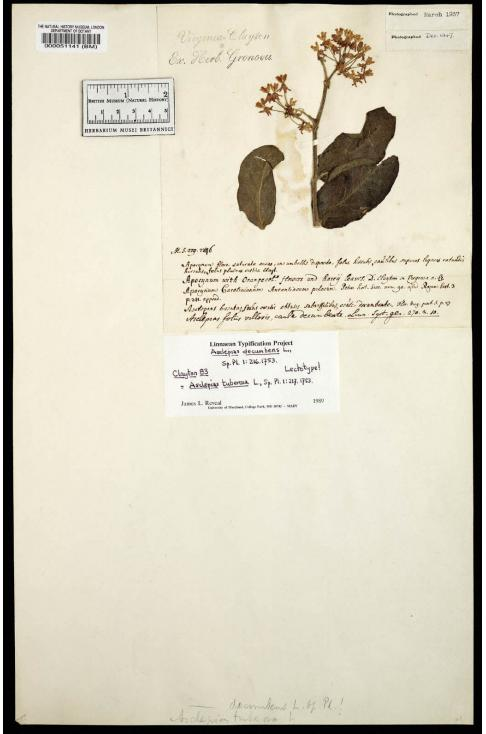












2012 The Natural History Museum, John Clayton Herbarium, Clayton #83







Nourse Sketchbook from the The Highlands, 1841-1846, Library of Virginia Special Collections







Flowersociety.com















© Botanic Garden and Botanical Museum Berlin-Dahlem, Freie Universität Berlin ww2.bgbm.org/herbarium/Access.cfm







Nourse Sketchbook from the The Highlands, 1841-1846, Library of Virginia Special Collections



















herbariaunited.org







Nourse Sketchbook from the The Highlands, 1841-1846, Library of Virginia Special Collections







Digthedirt.com











#785

Geranium maculatum Wild Geranium 11" X 14"



Erika Sonder's Portable **Herbarium** Plant Catalog - D-H portableherbarium.com








Nourse Sketchbook from the The Highlands, 1841-1846, Library of Virginia Special Collections













Geranium maculatum L

brianaltonenmph.com







Erika Sonder's Portable **Herbarium** Plant Catalog - T-Z portableherbarium.com





Thyme (Thymus vulgaris)



Nourse Sketchbook from the The Highlands, 1841-1846, Library of Virginia Special Collections





Thyme (Thymus vulgaris)




Florafinder.com





Thyme (Thymus vulgaris)










2012 The Natural History Museum, John Clayton Herbarium, Clayton #437







Nourse Sketchbook from the The Highlands, 1841-1846, Library of Virginia Special Collections







Bethsbackyard.com









KATTMYNTA, REPETA CATARIA L

http://commons.wikimedia.org/wiki/File:92_Nepeta_cataria.jpg







2012 The Natural History Museum, John Clayton Herbarium, Clayton #193







Nourse Sketchbook from the The Highlands, 1841-1846, Library of Virginia Special Collections







Imagejuicy.com











Works cited

- Gerard, John, Thomas Johnson, John Payne and Rembert Dodoens. *The herball or Generall historie of plantes. Gathered by Iohn Gerarde of London Master in Chirurgerie very much enlarged and amended by Thomas Iohnson citizen and apothecarye of London.*London: Printed by Adam Islip Ioice Norton and Richard Whitakers, 1633.
- Nhm.ac.uk. "*The Clayton Herbarium: Homepage Botany Dept (BM), NHM, London.*" 1993. http://www.nhm.ac.uk/research-curation/research/projects/clayton-herbarium/ (accessed 11 Jul 2013).

Nourse family sketchbook of the highlands. 1841-1846. Library of Virginia Special Collections

